# Technical Brief No.51: Water, sanitation, and hygiene understanding

The degree to which many illnesses spread is related to people's living environment. Real, sustainable improvements require an understanding of the problems that a poor environment causes, and the benefits that cleaning up the environment can bring. This Technical Brief outlines the main issues of hygiene understanding and its important role in water and sanitation projects.

## Factors that can increase disease:

#### Poor sanitation

- O lack of appropriate and well-maintained excretadisposal facilities
- O lack of refuse collection
- O inadequate control of vectors

#### Poor water

- limited quantity of water for hygiene purposes
- O poor-quality water

#### Poor knowledge and practice

- O low level of hygiene understanding
- O poor hygiene practice (e.g. food contamination from soiled hands)

### Poor housing and drainage

- O poor, overcrowded housing
- O inadequate drainage systems

Figure 1 shows the causes and transmission routes of environmental-related illnesses. Appropriate water supplies, sanitation and good hygiene practice not only improve health, but may also bring other, secondary, benefits:

- O improved agricultural practices and nutrition
- O greater chances to enhance socio-economic development
- O increased standard of living and convenience

Technical solutions on their own are not enough. They must be correctly operated and maintained, and there must be the will, financial capability and understanding within the community to manage such solutions. Education, therefore, is a key activity in any attempt to improve health, and must be based on a 'people-centred' approach for maximum benefit. Before undertaking a new water or sanitation project, present activities, people's everyday behaviour and their knowledge need to be understood and considered.

#### Water

A sufficient quantity of water — of an acceptable standard — is a prerequisite to life itself. Bringing supplies nearer to the home can save time for those, mainly women, who trek long distances to collect water.

But water needs to be properly managed in order to provide the greatest benefit.

Examples of water management tasks include:

- O protection of sources and supplies
- O operation and maintenance of water and sanitation facilities
- O drainage
- O wastewater disposal

Increasing water quantity for people who have a good understanding of hygiene and put their knowledge into practice, will have a greater impact on general health than an improvement in water quality on its own.

Technical Brief No. 52 will discuss the issue of water quality and quantity in more detail.

## Sanitation

Sanitation is a measure that is undertaken to protect health. The three main categories of sanitation are:

- O excreta disposal
- O refuse disposal
- O vector control

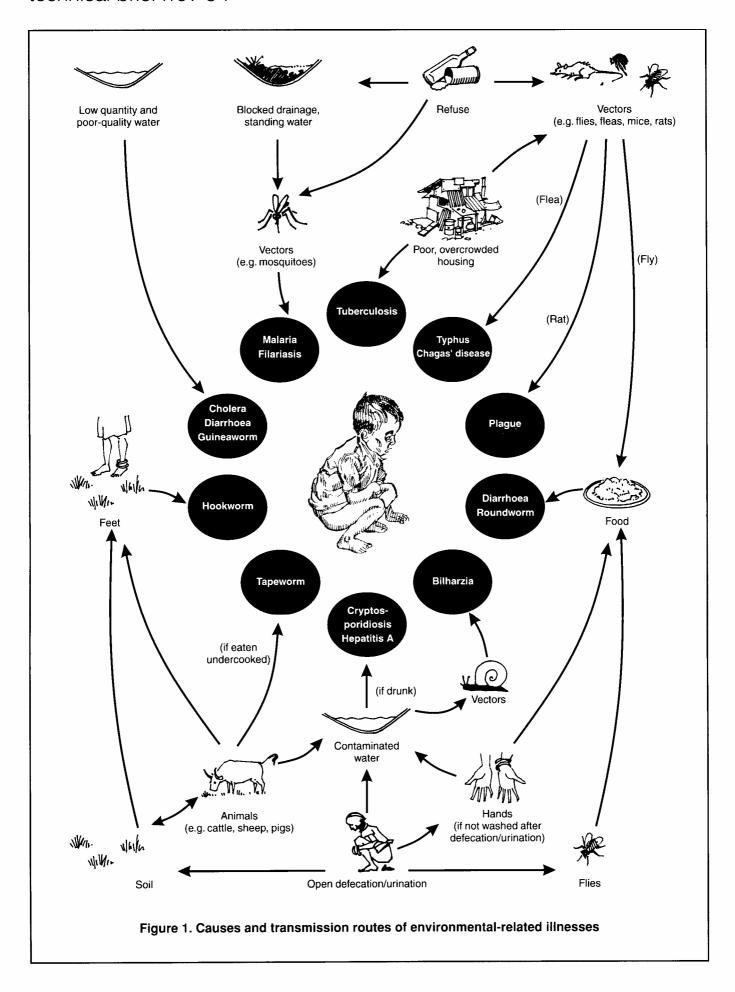
#### Excreta disposal

The appropriate disposal of excreta is one of the most effective barriers to disease transmission. Faeces contain many pathogens (disease-causing organisms) and can also contain parasites (organisms that live in a host such as a human being). Both can cause illness, but this can be prevented if faeces are disposed of correctly. Methods of appropriate disposal of excreta include:

- O pit latrines
- O septic tanks with soakaway fields
- O sewerage and wastewater-treatment facilities

In many developing-country situations, the pit latrine is the most appropriate method of excreta disposal due to its simplicity, ease of construction and operation and maintenance. There are many different arrangements of pit latrines, each of which is suited to different situations. Variations include:

- O dry or wet pit (pour flush)
- O simple or ventilated improved
- O single pit or double pit
- O individual or communal
- O pit or borehole, etc.



#### Refuse disposal

Refuse that is not disposed of in a sanitary manner can become a breeding or feeding place for vectors, and can cause an increase in the spread of disease. Appropriate disposal includes:

- O recycling of valuable materials
- O re-use of organic materials as fertilisers
- O burying in pits in the ground
- O incineration

### Vector control

Vectors such as rats, fleas, flies and mosquitoes can all transmit disease. Methods to reduce vector numbers include:

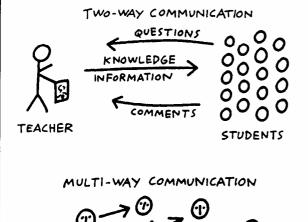
- O improving excreta-disposal methods
- O improving refuse-disposal facilities
- O improving drainage to remove standing water
- O chemical and biological methods of control

## **Understanding hygiene**

If communities are to benefit from the technology designed to improve their health, people have to understand the basics of hygiene and its role in disease prevention.

#### How should hygiene education be undertaken?

Hygiene education should not be authoritarian, with oneway communication. It should be people-centred with, at least, two-way, or at best, multi-way communication as shown in Figure 2 (Linney, 1995).



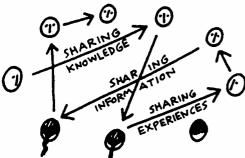


Figure 2. Types of communication

Examples of good hygiene practice must be clearly understood if they are to be effective. They have to relate to an individual's life situation and be perceived to bring measurable benefits to that person's life so that the person will want to practise what he or she has learned. It is better to develop people's existing understanding of hygiene and the causes of illness than to have an authoritarian approach imposing totally new ideas and ridiculing existing ideas.

### Tools for hygiene education

One of the challenges of hygiene education is how to reach everybody in the community. Using a variety of tools can help to solve this problem.

Suitable tools include visual aids such as:

- O pictures (preferably drawn by somebody from the community concerned)
- O drama / theatre groups
- television and radio

Using drama or theatre groups can attract wide-ranging audiences; having such events in market-places or open spaces attracts a lot of attention.

### Where should hygiene education take place?

Places where people gather are ideal settings for hygiene education programmes, as large numbers from both sexes and a range of ages, class and social status can be reached. Typical examples are:

- O schools
- O health centres and clinics
- O places of worship
- O market-places or open spaces
- O community meetings

#### **Examples of good practice**

- O using clean vessels to collect and store water:
- O covering storage containers;
- separating drinking-water containers from other water containers (e.g. bowls used for hand-washing, cooking pots, containers used for watering crops);
- O keeping areas for collecting and storing clean water free from waste and standing water;
- O cleaning latrines regularly;
- O disposing of all excreta properly, preferably in a latrine;
- O washing hands after excreting, and before preparing food, using soap where possible;
- O covering food;
- O using clean cooking utensils; and
- O disposing of wastewater and refuse in a pit (or as appropriate to the community concerned).

## technical brief no. 51

Examples of good hygiene practice should be locally formulated, and care must be taken to ensure that hygiene is not considered inappropriate and an 'unaffordable luxury'. What people know and what they do are often two very different things. It should be noted that water, sanitation and hygiene education may not always be perceived as being high priorities in terms of people's income and time. Obtaining food, shelter, money and clothing may all be higher on a person's list of priorities than obtaining highquality water and sanitation. Hygiene education programmes have to take this into account, providing explanations of the benefits of improved hygiene such as improved health for the family. This in turn will result in:

- O less time off work;
- O less need to buy medicines;
- O less likelihood of premature deaths in the family; and
- O economic benefits.

It could also mean that:

- O people's surroundings are more pleasant if refuse and standing water are reduced:
- O offensive smells are reduced if excreta is disposed of appropriately;
- O food suffers less damage from rats or mice if properly stored and rats and mice are less numerous; and
- O the family's status will increase if the family has its own latrine.

Innovative promotional and motivational measures are also needed, such as providing incentives to attend hygiene education sessions (i.e. free soap or food). The choice of session leader or promoter can also influence

the effectiveness of a programme. Hygiene instruction presented by respected locals is more likely to be taken seriously.

#### Who should be involved?

Water, sanitation and health education programmes must involve the whole community-women, men, and children of all ages, classes and social status. Full involvement in the planning, design, implementation and evaluation stages of a project is vital if it is to have lasting benefits. It should also be culture- and gender-sensitive, and take account of the different responsibilites people have for promoting good hygiene practice within the community.

Separate hygiene education sessions for people grouped together according to sex or age can sometimes help to ensure equality of participation.

## **Key points**

For water and sanitation projects to have a positive effect on health, the following are also required:

- O correct operation and maintenance of watersupply and sanitation systems;
- O the will, and financial and managerial capacity within the community to undertake system operation and maintenance;
- O community-wide understanding of the importance of hygiene, and the benefits that it can bring; and
- O the practice of improved hygiene.

#### Further reading

Boot, M.T. and Cairncross, S., Actions Speak: The study of hygiene behaviour in water and sanitation projects, IRC/London School of Hygiene and Tropical Medicine, London, 1993.

Levert, L., 'Clean up your act — development theatre for water and sanitation', Waterlines, 14 (1) 27-31, IT Publications, London, 1995.

Linney, B., Pictures, People and Power, Macmillan, London, 1995.

Nilanjana Mukherjee, People, Water and Sanitation. What they know, believe and do in rural India, Stambh Design Consultancy, New Delhi, 1990.

Werner, D. and Bower, B., Helping Health Workers Learn: A book of methods, aids and ideas for instructors at the village level, The Hesperian Foundation, Palo Alto, 1982.



Prepared by Sarah House, Margaret Ince and Rod Shaw

Water, Engineering and Development Centre (WEDC) Loughborough University

Leicestershire

LE11 3TU UK

Phone:

+44 1509 222885

Fax: +44 1509 21 1079

E-mail: WEDC@lboro.ac.uk

WWW: http://www.lboro.ac.uk/departments/cv/wedc/index.htm

Fifthwithingt in a series of Teachtourelle revision found work ensurance the colored Nosard -32 induced mailebyl color by the form as a TWetter of it under the control of t bBobbliscations v. a. 11361.05 a. South 95 getturs 1205.0. or address that the contraction of the contractio WOIB WHOE WED: http://www.itdgpublicationaihtmlders@itpubs.org.uk www.itdgpublishing.org.uk.